

Formica® Writable Surfaces Collection is a range of durable, easy to clean and worry-free surfaces which is ideal for personalizing your spaces, and offers an ever-changing surface for doodles, notes, and more, with the added benefit of being simple, sturdy, and easier to maintain than other writable surfaces.

What's so cool about this product is that it comes in both magnetic and non-magnetic options, which are both highly durable and stain resistant.







Advantages of Formica® Writable Surfaces in Residential Setting

Don't worry—you no longer have to worry about your kids destroying your freshly-painted walls with their artistic masterpieces thanks to Formica® Writable Surfaces.

Now, not only can your kids doodle all over it, but they can also play old-school games like Tic Tac Toe.

Smooth Writable Surface Writable paint is typically applied to a drywall or wood surface which will have small pits for marker and chalk to be embedded over time. Older homes will have added issues of patching and wear, creating a surface that will never be perfectly flat. Formica® Writable Surfaces offer a consistently smooth finish, making it easy to use and clean.

Scratch & Impact Resistant All Writable Surfaces from Formica Group are also inherently scratch resistant and impact resistant. This is a major plus when considering a writable surface for any high traffic areas of the home such as the kitchen or an entry.

Easy to Clean Formica® Writable Surfaces can be easily cleaned with a cloth or an eraser. Writable paint should be washed weekly to avoid permanent ghosting. The continuous washing also wears down the paint overtime and it will need repainted with constant use and cleaning.

Horizontal & Vertical Application The versatility of Formica® Writable Surfaces collection is truly endless. Adhere your writable surface across an entire wall, any piece of furniture, cabinet fronts, desks, counters and more. Personalize your home and allow your entire family to do the same with one marker.



Your walls may not be able to talk, but that doesn't mean they can't send messages.

Imagine a wall or door in your home where you can finally say, 'it's OK to draw on". Imagine jotting a good luck message on your counter for your loved one on the day of a big meeting, making sure they start their day right.

These are just some of the endless options for expression with Formica® Writable Surfaces.

If your kids share a room, give them their own spaces.

Personalization can be especially difficult if your kids share a room, but you can install a Formica® Writable Surface in the colour of their choice to make them feel like they have their own space.

Now your kids have a place to express their creativity on their own terms.







Advantages of Formica® Writable Surfaces in Commercial Setting

A whiteboard doesn't have to be a board, or even white. Fully integrable into office furniture and you can turn your workstation into a mini discussion area. Jot down notes or ideas on your desk and be clutter free from random scrap paper. Don't limit yourself by traditional tools and spaces; create your perfect environment anywhere, anytime.


Convenient & Flexible

Having a difficult time to book a meeting room? Turn any space in the office into an impromptu discussion area with Formica® Writable Surfaces. You can also turn a typical door into a writable surface where you can write a welcome message tailored to each visitor or write up meeting agenda in advance of each meeting.


Purposeful Application One of the most important things in any office is communication. It can also be one of the most difficult aspects of working in a company of any size. Use one of the walls in your communal office area so that everyone will have access to it. This way, all your company news can be found in the same place.

Professional Image All Day, Every Day Want to use a high gloss surface for your reception counter for a sleek and classy outlook but constantly worry about the micro-scratches that might mar the glossy surface? Don't worry – all Writable Surfaces from Formica Group are inherently scratch resistant and impact resistant.

Easy Maintenance This durable, dry-erase surface can be cleaned up instantly with a cloth or an eraser, making it ideal for offices and other work environments. Just like a typical laminate, very minimal maintenance is required to keep the surface at its tip-top condition.













W 3200HG Ultra White

Formica® High Gloss Laminates

Start the conversation space in your home or in your office environment. A special note or sketch is the personal touch we all crave.

Transform any surfaces into a boundless canvas for your doodles or discussion notes. Create your own space to connect and express yourself with a variety of colour options in high gloss texture.

This range is a good balance between functionality, design and affordability.

Think out of the box, don't limit yourself to just using white as markerboard.

Formica® Writeable Surfaces can be used as markerboard without ghosting effect.

Application


Anywhere where you need a durable, easy to clean and worry-free high gloss surface at affordable pricing.

// office recreation rooms
// office meeting rooms
// information boards
// children furniture
// kitchen furniture
// office furniture
// office pantries
// shopfitting
// displays
// schools
// cafes









D8205
Black Magnetic
Chalkboard

Formica® Magnetic Laminates

The perfect symbiosis of functionality and design.

A high degree of sticking power combined with the fact that the surfaces can be written on opens a whole world of diverse applications.

A very high magnetic effect can be achieved due to an iron foil which is embedded in the laminate. As such, large-format documents, e.g. plans, posters and other objects can be easily fixed in place with magnets and then removed again without leaving a trace.

Formica® Magnetic Laminates are available in a few basic and contemporary colours and, depending on the surface finish, can be written on using chalks or board markers.


Application

Virtually unlimited possible applications.

Anywhere where things have to be flexibly fixed and removed again.

// office recreation rooms
// office meeting rooms
// shop window designs
// information boards
// children furniture
// kitchen furniture
// office furniture
// office pantries
// shopfitting
// displays
// schools
// cafes

USING WHITEBOARD MARKERS







Grid-point Gloss Whiteboard

■ DISCLAIMER:

As the distance between each dot is 5cm, the grid-point on D8202 might not be visible from the sample chip in this brochure.

Please request for a bigger sample before purchase.



USING CHALKS OR LIQUID CHALK MARKERS



Black Magnetic Chalkboard




D8211 Green Magnetic Chalkboard




Macchiato Magnetic Chalkboard






















Guidelines

Take care of your board, and they will take care of your next big idea, collaborative meeting and inspirational project.

To ensure peak performance, dry erase surfaces should be cleaned regularly to remove ink solvent and dirt.



Always erase writings from board after each meeting with a microfiber cloth or microfiber eraser.



Use a wet microfiber cloth to give the surface a clean wipe when it is difficult to erase cleanly with a microfiber eraser.



Use ethanol alcohol with a microfiber cloth to thoroughly refresh the surface to remove any stubborn residues.

Like any surfacing materials, the product can be damaged by abuse and carelessness.

To ensure peak performance, please make sure the product is stored, handled, fabricated, installed and maintained in the manner recommended by Formica Group.



Pre-use Cleaning

- Clean the surface after removing the protective film or before writing on the board for the first time to remove any residues.
- A standard ethanol alcohol can be used.
- ➤ Do not use soap, liquid hand soap or any detergent which contains grease. A greasy film will remain on the surface making it difficult to dryly clean.

Cleaning

- Use a microfiber cloth or microfiber eraser. Microfiber erasers need to be vacuumed regularly.
- ✓ Use ethanol alcohol to clean if unable to dryly clean the board.
- X Do not use sponges or felt.

Writing Tools


- ✓ Use water soluble whiteboard markers for writing on white board.
- ✓ Wait for the ink to dry before erasing (approx. 10seconds)
- ✓ Board Markers should be stored horizontally.
- ✓ The chalk board is designed to be used with chalk. The use of any other tools might not yield the same cleaning result.
- X Do not use permanent or drawing markers.







NON-MAGNETIC



MAGNETIC

