



Formica Asia Materialising Sustainability

IN COLLABORATION WITH NEMHO SUSTAINABILITY TEAM

Since its founding in 1913, Formica Asia has worked to provide innovative, high quality products to its customers. Using resources efficiently has always been a key part of how we run our business. In 2019, Formica Group joined Broadview, a Netherlands based company and leader in sustainability in the decorative materials market. The acquisition by Broadview has raised the bar for sustainability expectations and provided access to tools and technologies to accelerate our sustainability improvement trajectory.

The next step in Formica Group 's sustainability journey is a higher level of transparency - proactively communicating our environmental impact data and our plans for improving it in the future. To do that, in 2021, we published our first Sustainability Position Paper in collaboration with NEMHO, the Broadview Sustainability and R&D Team. Our first paper detailed Formica Asia's journey to reduce emissions in our facilities and develop offset projects that help reduce or capture carbon emissions in the broader environment. We committed to achieving carbon neutrality by 2030, and outlined our path forward, which includes a targeted reduction of 25% and a compensation of 25% of our emissions via carbon offsets by 2026.



Following the publications of our first two Sustainability Position Papers, several questions emerged and were regularly asked by the design and construction community. They are answered below.

Q: Why does Formica Asia use the cradle-to-gate scope?

A: We use the scope cradle-to-gate for our on-site LCAs, because we focus on the stages that are under our control and that we can influence. We can improve our processes to make them more efficient and we can select less impactful raw materials. Moreover, for the lifecycle stages that are after our factory gate, we currently don't have enough data which requires us to make additional assumptions in terms of the disposal of our laminate sheets. Lastly, we are currently waiting on upcoming regulations and a general consensus on the topic of carbon storage benefits of long-lasting products at the end of their lifetime.

Q: What scope does Formica Asia use for its Environmental Product Declarations (EPDs)?

A: For the Environmental Product Declarations (EPDs) instead, we use cradle-to-grave scope as required by the standards. Our Sustainability declarations and certifications including product EPDs are available for review and download at https://formica-asia.info/.

Q: Who performs the measurement and analysis for Formica Asia's LCA?

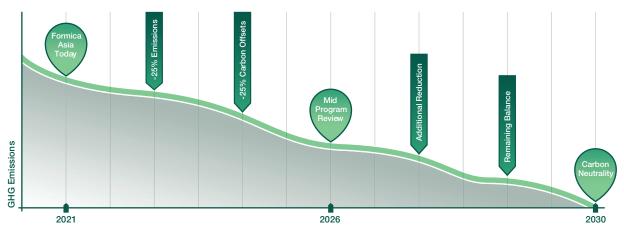
A: Formica Asia's sustainability reporting and analysis are performed in collaboration with the Sustainability Team at NEMHO, Broadview's Center of Excellence for R&D and Sustainability. They quantify the environmental impact of Broadview Material companies via LCA, and support companies to define improvement actions to reach their targets.

This report marks our third Sustainability Position Paper. We are excited to share how we continue to improve our measurement process and drive progress across our business and manufacturing plants to decrease our environmental impact and achieve our 2030 carbon neutrality goal.

Executive Summary

Formica Asia: The path towards carbon neutrality

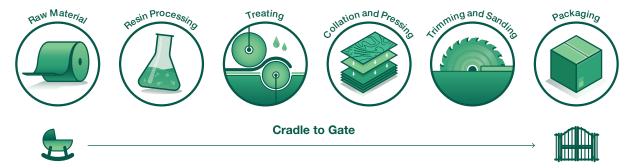
Formica Asia is committed to a higher level of transparency about our environmental footprint and proactively communicating our data and plans for improvement. This paper outlines our environmental impact data from 2022 and our continued journey toward carbon neutrality in 2030, with a reduction of 50% by 2026 delivered through a targeted reduction of 25% and a compensation of 25% of our emissions through carbon offsetting.



A straightforward approach to sustainability

Reducing our carbon footprint is based on our core belief that it is the right thing to do. We are also convinced that reducing our overall environmental footprint is essential to the long-term success of our business and the environment around us. That is why sustainability is embedded in our business philosophy with the credo 'do no harm, do good, do better'.

At the core of our sustainability strategy is the principle that we should start with ourselves when we seek to improve the world: 'do no harm'. Our approach is straightforward: we measure our impact, select targets to reduce this impact and monitor and report on progress. To measure our impact, we use the Life Cycle Assessment (LCA) methodology. LCA captures the details of the entire environmental footprint of our products, from its raw material extraction up to leaving the gate of the factory.



The second element of our strategy is to look for opportunities that support the environment beyond the direct scope of our own manufacturing footprint: 'do good'. This includes creating highly durable products that have a long lifespan that limit the need for replacement. Additionally, we also develop projects that help to absorb or reduce carbon emissions that are not directly linked to our factories and our product portfolio.

We believe that addressing sustainability challenges will allow our company to continue to grow and 'do better' in the future. Investing in sustainability should - in the end - ensure that these efforts continue beyond the horizon of current regulatory changes and ethical/moral considerations.

Facts on our footprint

We believe you cannot manage what you do not measure. With Broadview, Formica was able to leverage leading Sustainability tools to fast track our effort to create a Life Cycle Assessment. This methodology is the most reliable tool available to measure a product or process' footprint.

We have analysed our current footprint across our 5 factories located in Taiwan (HsinChu), Thailand (Bangkok), China (Qingpu and Jiujiang) and India (Kalol). The cradle-to-gate¹ LCA results are shown below for the three key environmental factors (Global Warming², Primary Energy Demand and Water Footprint³).

Executive Summary

The results are expressed for two years: 2019 (baseline year for our 5-year targets) and 2022.

Impact category	Unit	2019 impact*	2022 impact
Global warming ²	ton CO ₂	127,643	85.453
Primary energy demand	GJ	5,34 million	3,26 million
Water footprint ³	m ³	78,44 million	49,61 million

Formica Asia has plans to address all three environmental factors, however, the urgency of Global Warming requires that the reduction of CO₂ emissions be our absolute priority for the years to come. Our primary focus will be on projects to cut 25% (i.e., 32 thousand tons) of CO₂ emissions generated in the production of our products.

Between 2019 and 2022, Formica Asia noted an impact reduction on global warming by 33%. This reduction was in part due to the purchase in 2022 of green electricity (Energy Attribute Certificates) in Formica China (allocated between Qingpu and Jiujiang). Additionally, in 2022, the Jiujiang plant began replacing natural gas with steam produced from the incineration of household waste. We should note, however, that a portion of this decrease can be attributed to pandemic-related volume decreases and some data improvement activities. In order to achieve our 5-year targets, we will continue implementing impact reduction projects detailed in the next section.

A clear 5-year action plan (2021-2026)

Formica's goal to reduce its carbon footprint starts with its goal for a 25% reduction (32 thousand tons) of CO₂ Emissions by 2026. Key drivers of our improvement are outlined in the table below.

CO ₂ emission reduction activity	C	Completed (c) and planned (p) actions					
	Scope	Bangkok	HsinChu	Qingpu	Jiujiang	Kalol	reduction potential
Energy efficiency	Scope 1,2	- Energy consumption reduction in combination room (c)	- Improving chiller efficiency (p)	Improving compressed air efficiency (c) Better boiler efficiency (p)	- Improving compressed air efficiency (c)	TBD	5%
Renewable efficiency	Scope 1,2	- Green electricity (c) - Biomass or bio-oil boiler, installation outsourced biomass steam (p)	- Biomass or bio-oil boiler, or natural gas installation (p)	- Outsourcing kraft paper impregnation (p)	- Outsourcing steam generated by municipal waste incineration (c) - Replace treaters' energy source from NG to steam (p)	- Replacing coal with biomass (p)	20%
Renewable material	Scope 3	Increase the share of biobased content in at least 10% of our total output (sugar resin developed, commercial launch timing TBD); lignin resin is under development					TBD

25% (32 thousand tons) Target reduction total:

We are continuously exploring every opportunity to increase the efficiency of our processes. In addition, we will leverage Broadview's Global R&D Center (Nemho) to develop more sustainable bio-based and renewable raw-materials, which already constitute over 70% of our product inputs. Biobased, renewable raw materials have a lower environmental impact than traditional petroleum based inputs. Forest and crops absorb CO₂ from the atmosphere during their growth and continue storing it once harvested.

As stated above, we will develop projects to capture carbon outside our business; this will include buying offsets or co-investing in projects.

We will be transparent about progress

The goal of our Sustainability approach is to provide transparency to our stakeholders about our sustainability efforts and updates each year going forward so you can see progress against our commitments. Formica Asia will update its targets and initiatives each year as we progress through this journey.

For those interested in further details of our sustainability program, a long-form version of this paper is available with additional information and data. Our Formica team also is more than happy to answer questions - feel free to contact your local Formica team member for more information.

The emissions generated from cradle to plant gate.
The uptake of CO_ is taken into consideration when performing the LCAs for the paper based raw materials.
The water footprint indicator shall be used with care due to high uncertainties and limited experience as mentioned in the EN15804-A2 standard.
The baseline (2019) LCA data that were previously published in the 2021 Sustainability Position Paper have been rebased to include the impacts of the Formica India (Kalol) plant.

Introduction



Global Leader in Decorative Surfaces Formica®: Makers of Change

Formica Group has evolved to become the world's preferred manufacturer for decorative surfaces. Driven by new challenges and delivering constant innovations, we have been setting and surpassing benchmarks for quality laminates worldwide ever since. Working closely with architects, designers and specifiers, the company is ideally placed to offer new products and decors which complement current design trends, and has an ongoing product design and development process.

With sustainability a concern for the global community, Formica Group makes it a priority to offer architects, designers and consumers a full range of environmentally friendly surfacing products, which are widely used in furniture, cubicles, kitchen utensils, train, automobile, cabinets, ships, elevators, etc.

Formica® Laminates have been certified according to the GREENGUARD Certification & GREENGUARD Gold Certification standards for Indoor Air Quality. Formica Group is also the first laminate manufacturer in the world to be awarded with Carbon Trust's Carbon Reduction Label.

Formica® owns manufacturing bases worldwide, with five being located in Asia (Qingpu China, Jiujiang China, HsinChu Taiwan, Bangkok Thailand and Kalol India).

In 2019, Formica Group was purchased by Broadview Holding, a Netherlands-based global leader in material technology. Part of Broadview's explicit strategy is that each business in its group, including Formica Asia, will pursue ambitious sustainability initiatives and results. Along with Broadview Holding, Formica is committed to a long-term planning horizon that includes becoming an industry-leading environmental steward.

A key element to this approach is being highly transparent about our current environmental footprint as well as our plans and targets for reducing our overall impact. Formica Asia is implementing a common sense, fact-based methodology to sustainability focused on a cradle-to-gate approach that is integrated into the way that we manage every part of our business.

As part of our sustainability approach, Formica Asia will publish its environmental impact data every year, as well as our targets and initiatives for the coming year. This report is the third annual publication of our sustainability data and results. We are excited to share it with you as we continue to advance our sustainability efforts.

Overall Philosophy

Formica's sustainability policy is built upon a basic motivation to shift from "being less bad" for the environment to being "good" and having a positive impact on the world around us. This approach has three stages:

Do no harm

Formica will comply with safety, product and sustainability regulations and guidelines set by the countries in which it operates. Beyond that, we will seek opportunities to minimize the environmental impact in all of our operations and products.

Do good

Do better

Formica believes that investing in sustainability is beneficial to the overall environment and to the long-term health of our business. Many sustainability challenges constitute good business opportunities that support our customers while continuing to allow the company to thrive.

Sustainability Approach

Enhancing sustainability requires a realistic vision, specific actions and integrated approach across the entire company. Formica's sustainability path is defined by three key principles that shape our thinking and action plans.

Common Sense

Formica takes a common sense approach to sustainability. This requires the acknowledgment that, by definition, a product requires resources and energy in its creation and as a result, some level of environmental impact will occur. That said, we have adopted the relentless pursuit of maximizing our product functionality while minimizing its environmental impact. We believe that sustainability is a balancing act between product functionality and its impact. Our goal is to reduce the impacts without losing sight of the product functionality our customers require.

Fact-based approach

At Formica, we believe you cannot manage what you do not measure. In order to address sustainability in a bigger way, we needed to quantify our current impact on the environment. To do this, we implemented the Life Cycle Assessment (LCA) methodology because it represents the most reliable and data-driven tool available to help companies, institutions and governments systematically incorporate sustainability into their decision-making process. LCA is a process to evaluate the environmental burdens associated with the entire life cycle of a product, process, or activity. For our business, this assessment is done through the identification and quantification of the energy and materials used in the production of our 1st brand Formica® Brand products and our other 2nd or 3rd brand products and the resulting wastes and emissions released into the environment.

By using a product life-cycle approach, Formica gets a clear understanding of the actual impact we have on the environment. We can then identify the drivers of sustainability and prioritize initiatives across the entire value chain - from the raw materials through the consumer's use of the product.

The environmental burden of product or an activity can be expressed through a number of impacts, such as global warming, acidification, eutrophication, ozone depletion, primary energy demand, photochemical oxidant formation, water footprint, abiotic depletion and many others. For Formica's LCA assessment, we show results tied to three key environmental factors: Global Warming (CO, Emissions), Primary Energy Demand and Water Footprint.

From among these three environmental impacts, global warming represents Formica's absolute priority. This impact poses a serious threat to our planet, one that demands urgent action on a global scale. Beginning with the Rio Earth Summit, then the Kyoto Protocol and the Paris Agreement, action to tackle this global challenge is speeding up. With the Paris agreement, 191 countries (including China, India and Thailand) committed to limit global warming to well below 2° Celsius compared to pre-industrial levels. This means aiming to reach global peaking of greenhouse gas emissions as soon as possible to achieve a climate neutral world by mid-century.

Part of how we run the business

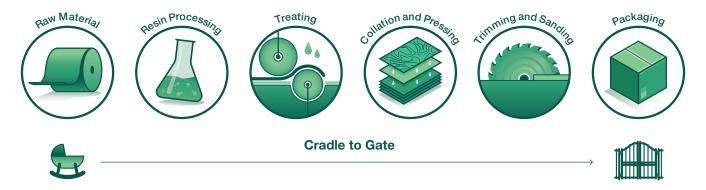
All sustainability initiatives are part of Formica's rolling business planning and review cycle. Our sustainability priorities stem from the results of our LCA studies and what we believe are realistic but challenging targets for achieving meaningful progress. The review cycle comprises annual target setting in the budgeting process and a monthly management review of progress measured in key performance indicators. Each year, new sustainability targets are set and formalized in a detailed sustainability target agreement. Progress is closely monitored and discussed by the leadership team of Formica on a quarterly basis during regularly-held sustainability meetings which are our tool for tracking activities and progresses, and brainstorming on new sustainability initiatives.

Moreover, we are incorporating sustainability training into our onboarding process and updates into our employee communications. Formica is committed to informing our entire team about our sustainability initiatives and including them in our efforts to protect the environment.

Sustainability Strategy

Cradle-to-gate approach

At the heart of Formica's sustainability vision and approach is reducing the impacts generated from the cradle-to-gate portion of our materials life cycle. Our guiding principle is two-fold: increasing efficiency or "do more with less" and replacing the most impactful energy and material inputs of our process.



Increasing efficiency

Efficiency upgrades represent the first lever for improving a product's environmental footprint by reducing the required energy and raw material inputs.

Energy. There are many opportunities to improve the energy efficiency of industrial equipment through the use of modern technology and intelligent system design. Replacing motors and pumps with new high-efficiency designs, storing and recycling heat within a closed-loop system, and optimizing the integrated manufacturing system are examples to reduce energy consumption.

Materials. A large share of industrial emissions is associated with the creation of materials used in our products. A key opportunity is to absolutely minimize material waste at each step in the process. We are focusing on product and process designs that optimize the use of materials so that our finished product can provide outstanding performance while requiring less material input.

Additionally, we will keep working with the materials suppliers that contribute the most to our impact, to share our ambitions and goals and work with them to find mutually beneficial opportunities to improve our collective environmental footprint.

Sustainability Strategy

Replace the most impactful inputs

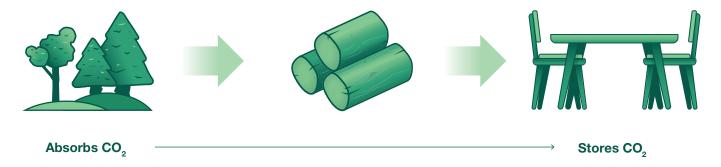
There are also opportunities to shift to lower-carbon alternatives for the energy and raw material inputs we source into our process. This approach normally translates into switching from fossil-based to bio-based and renewable options.

Energy. The core element of this strategy is to actively pursue opportunities to replace traditional energy sources (electricity and natural gas) with renewable options for gas (e.g. biogas), and electricity (e.g. wind, hydro, solar). This will include working with third parties but also projects implemented on our own sites.

Materials. Bio-based, renewable raw materials have a lower environmental impact than traditional petroleum-based inputs. They, in fact, help to save fossil resources and can contribute to reducing greenhouse gas emissions. Forest and crops absorb CO2 from the atmosphere during their growth and continue storing it once harvested. To get a bit technical, trees absorb through the photosynthesis CO2 and solar energy in their wood creation and release oxygen in return. The CO2 absorbed is kept in the wood products for their whole life-time.

Our panels are made of a combination of bio-based, renewable materials (wood fiber) and resin, with the bio-based share exceeding the fossil-based one - up to 70% of our products are bio-based.

The rising availability of bio-based materials is making it more and more feasible to further increase the share of bio-based materials within our products. Between selecting bio-based alternatives and better-performing suppliers, sustainability will become a critical parameter when choosing our partners.



Balancing out residual emissions

As mentioned above, Global Warming (CO₂ emissions) represents our absolute priority for the years to come. This means we will put extraordinary efforts to cut the CO₂ emissions generated by our products⁴. We will pursue this goal by applying the strategy outlined above to improve our efficiency (of both materials and energy) and replace the most impactful inputs.

Yet, it will not be possible to eliminate all emissions from manufacturing process of our physical product. For residual CO₂ generation, Formica will compensate with equivalent carbon dioxide savings elsewhere. This will be achieved either through purchase of fullyaccredited carbon offsets, or, preferably, by developing our own carbon removal projects.

Carbon neutrality is defined by the state when the carbon emissions associated with activity have been compensated by funding an equivalent amount of carbon savings elsewhere in the world. By buying offsets and developing carbon projects it is possible to fully balance out residual emissions and hence obtain a carbon neutral product. Our aim is to achieve carbon neutrality for our products by 20305.

The emissions generated from cradle to plant gate. Carbon neutrality is assessed with a cradle to gate approach.

Formica Asia Baseline LCA Data

Our learnings and progress to date

As we continue through this process, our data collection and measurement processes improve. Thus, we present the most updated data below – both for the baseline and 2022.

In recent years, Formica has put additional effort toward embracing a sustainable approach by measuring and improving its environmental impacts. Formica's LCA studies have enabled us to:

- Better understand our mass and energy flows/balances.
- Identify the major environmental impact contributors in order to set priorities.
- Investigate a number of improvement activities to understand their potential of decreasing our global warming impact and implement them.

Environmental impacts of the baseline year and progress in 2022

In this section, the cradle-to-gate results of the LCA study for the assessed impact categories are specified. These values are expressed per standard unit of material (m²), and our total impact for our baseline year (2019) and for 2022.

The unit of scale or reference to which the LCA results are referred relates to the given function of the product, called a functional unit. Based on the function of our product, the input per unit is normalized to a standard measure of decorative surface area.

Progress in 2022

Impact category	Unit -	Impact per m ²		Impact per m ²	Total impact		Total impact	
		2019*	2022	Δ (2019-2021)	2019*	2022	Δ (2019-2022	
Global warming ⁶		4,68	4,31	-8%	127,643,222	85,453,136	-33%	
Scope 1	kgCO ₂ eq	1,65	1,55	-6%	45,095,872	30,675,412	-32%	
Scope 2		0,98	0,81	-17%	26,778,807	16,112,671	-40%	
Scope 3		2,04	1,95	-5%	55,771,345	38,665,053	-31%	
Primary energy demand		195,65	164,33	-16%	5,339,970,815	3,258,332,433	-39%	
Fossil	MJ	118,05	99,94	-15%	3,221,858,635	1,981,518,754	-38%	
Renewable		77,61	64,40	-17%	2,118,112,192	1,276,813,681	-40%	
Water footprint ⁷	m ³	2,87	2,50	-13%	78,437,915	49,607,048	-37%	

Compared to the baseline year 2019, the total environmental impact of Formica Asia panels showed a decrease in 2022; by 33% on Global warming, by 39% on Primary energy demand, and by 37% on Water footprint. This reduction was in part due to the purchase in 2022 of green electricity (Energy Attribute Certificates) in Formica China (Qingpu and Jiujiang). Additionally, in 2022, the Jiujiang plant began replacing natural gas with steam produced from the incineration of household waste. We should note, however, that a portion of this decrease can be attributed to pandemic-related volume decreases and some data improvement activities. In order to achieve our 5-year targets, we will continue implementing impact reduction projects detailed in the next section.

⁶ The uptake of CO₂ is taken into consideration when performing the LCAs for the paper based raw materials

⁷ The water footprint indicator shall be used with care due to high uncertainties and limited experience as mentioned in the EN15804-A2 standard. Thereby, the water footprint impact indicator in 2019 have been adjusted compared to the previous position paper to reflect an accurate compar

Intereop, the water troopmit impact indicator in 2019 have been adjusted compared to the previous position paper to reliect an accurate comparison between the years.

The baseline (2019) LCA data that were published in the 2021 Sustainability Position Paper were rebased last year to include the impacts of the Formica India (Kalol) plant.

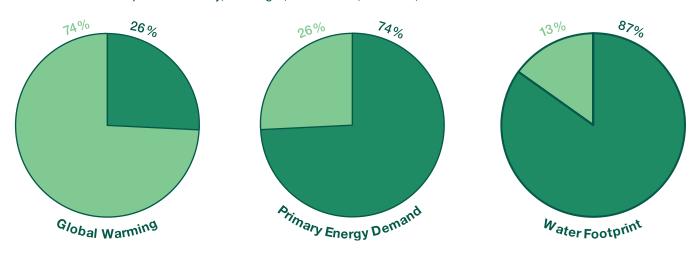
Formica Asia Baseline LCA Data

Contribution analysis for 2022

Each of the manufacturing steps described in the cradle to gate cycle contributes to a different extent to the total environmental impact of our laminates. Such impact originates from the manufacturing process itself (the energy and water consumed, waste produced and emissions generated) and from the production of the materials from which our panels are made. The chart below shows the contribution of the manufacturing process and raw materials for the three investigated environmental indicators: Global Warming (CO₂ emissions), Primary Energy Demand and Water Footprint.

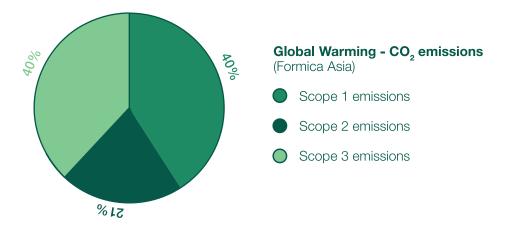
As it can be seen in the figure below, a significant portion of the impact of our panels is attributable to the raw materials we buy, which guides our approach to making improvements to both our own operations and to the inputs we source.

- Materials include the impact of production of all raw materials and their transportation
- Process includes the impact of electricity, natural gas, diesel and oil, emissions, water and waste



Additionally, Global Warming (CO₂ emissions) for 2021 have been further broken-down in three categories consistently with the Greenhouse Gas Protocol (see below):

- Scope 1 All direct emissions from the manufacturing plant, including fuel combustion, boilers and afterburners.
- Scope 2 Indirect emissions from electricity purchased and used by the plant.
- Scope 3 All other indirect emissions from external sources, namely: raw materials extraction, production and transportation; fuel extraction; waste disposal



Sustainability Road Map to 2030

Cradle-to-gate impact reduction

The entire goal of Formica's sustainability approach is to define specific targets and actions to reduce our environmental impact, while continuing to supply the same products you have come to expect. Our reduction targets for 2026 (baseline 2019^s) are:

- Global Warming (CO₂ emissions): 25% reduction
- Primary energy demand (fossil): 10% reduction
- Water footprint: 5% reduction

In order to achieve the global warming target, Formica is undertaking a series of activities and projects detailed in the table below.

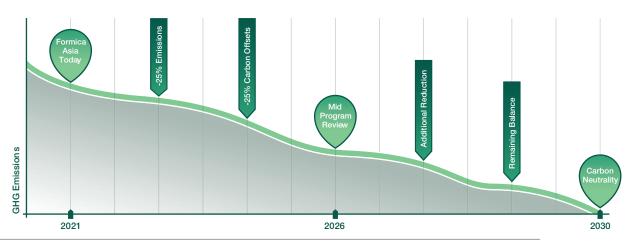
CO ₂ emission reduction activity	Caana	Completed (c) and planned (p) actions					
	Scope	Bangkok	HsinChu	Qingpu	Jiujiang	Kalol	reduction potential
Energy efficiency	Scope 1,2	- Energy consumption reduction in combination room (c)	- Improving chiller efficiency (p)	Improving compressed air efficiency (c) Better boiler efficiency (p)	- Improving compressed air efficiency (c)	TBD	5%
Renewable efficiency	Scope 1,2	- Green electricity (c) - Biomass or bio-oil boiler, installation outsourced biomass steam (p)	- Biomass or bio-oil boiler, or natural gas installation (p)	- Outsourcing kraft paper impregnation (p)	- Outsourcing steam generated by municipal waste incineration (c) - Replace treaters' energy source from NG to steam (p)	- Replacing coal with biomass (p)	20%
Renewable material	Scope 3	Increase the share of biobased content in at least 10% of our total output (sugar resin developed, commercial launch timing TBD); lignin resin is under development					TBD

Target reduction total: 25% (32 thousand tons)

Balancing out emissions

Formica also has set an ambitious goal of becoming carbon neutral by 20309. Along with our internal improvement agenda outlined in the previous section, we also will start offsetting CO₂ emissions through the use of carbon credits. In addition to buying carbon offsets, we plan to start developing our own carbon projects. To this end, we have already initiated efforts to identify and select potential projects, discussed with the relevant stakeholders, and are building a plan for execution.

The picture below highlights our path towards carbon neutrality. It reflects the combined impact of our internal improvement measures and carbon offset compensation to help balance our emissions. We recognize carbon neutrality is a long journey and there will be significant learnings along the way. As we progress through this process, we will leverage our experiences to update our approach, targets, and timelines.



The baseline 2019 is rebased to include the impacts from Formica India (Kalol)

Sustainability Road Map to 2030



Improving our LCA model

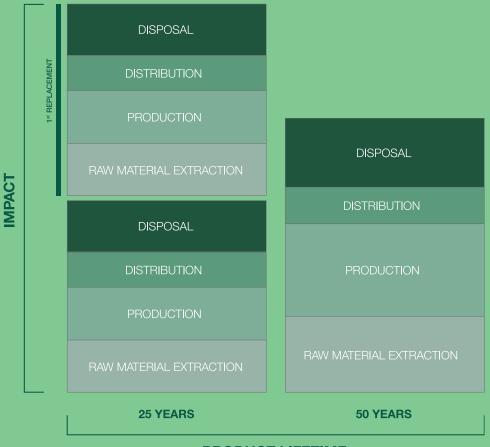
Another key component of our sustainability effort is reliable and transparent data embedded in our Life Cycle Analysis model. The accuracy of an LCA model is entirely dependent on the data available; ensuring this data quality is at the forefront of our priorities. As of 2021, we have a LCA management system in place, which includes procedures for a systematic collection and verification of LCA data. Moreover, during the upcoming years, we will continue to put effort toward increasing the breadth and accuracy of data collected in our plants. In LCA, there is a clear distinction between data collected on site (primary data) and data sourced from third parties (secondary data), with the former preferred over the latter. Given the significant role that raw material play in our products' LCA, we have collected primary data from some of our paper suppliers and we continue to refine our data and collect inputs directly from our paper and chemical suppliers to further improve the specificity and accuracy of data. Combined, the end goal is to develop and maintain a highly accurate and actionable LCA model for our products.

Durability: A Sustainability Boost

The longer the product lasts, the longer the period of time to spread the environmental impact associated with the production of those raw materials and the environmental costs that incurred in the product's manufacturing, such as energy, waste, and emissions. Furthermore, by implying fewer replacements, long-lasting products entail less use of resources, lower emissions of pollutants than short life-span goods. In other words, durability represents a very effective strategy to reduce carbon emissions and, more in general, environmental impacts.

Long-lived products also imply the generation of smaller amount of waste, which is why the extension of the life time of products represents the primary strategy towards waste reduction set by the European Commission.

All of our products and their exceptional quality are a result of this vision, as they are, by definition, very durable, long lasting materials.



PRODUCT LIFETIME

What do global warming, primary energy demand and water footprint mean?

Global warming

This indicator expresses how much heat greenhouse gases trap in the atmosphere. Greenhouse gases are a group of compounds that are able to absorb the infrared radiation released by the Earth surface heated up by the sun. The more greenhouse gases in the atmosphere, the more heat stays on Earth. The main greenhouse gases are carbon dioxide (which is also the most abundant greenhouse gas), methane, nitrous oxide and fluorinate gases. The global warming indicator is calculated in terms of carbon dioxide equivalents.

Primary energy demand

Primary energy is energy found in nature that has not been subjected to any conversion or transformation process (such as primary energy content in crude oil, natural gas, and biomass). Energy that is already converted will require primary energy to provide this "delivered energy" (e.g. steam, electricity or other thermal energy derived from any technical process). Primary energy demand indicates the amount of energy that a system under assessment has extracted from the natural environment.

Water footprint¹⁰

In this paper the water scarcity footprint has been evaluated. This indicator assesses the amount of water consumed weighted by a scarcity indicator, hence accounting for differences in potential environmental impact of water use based on given regional differences in water scarcity.

Appendix

Why do we use cradle-to-gate scope?

We use the scope cradle-to-gate for our on-site LCAs, because we focus on the stages that are under our control and that we can influence. We can improve our processes to make them more efficient and we can select less impactful raw materials. Moreover, for the lifecycle stages that are after our factory gate, we currently don't have enough data which requires us to make additional assumptions in terms of the disposal of our panels. Lastly, we are currently waiting on upcoming regulations and a general consensus on the topic of carbon storage benefits of long-lasting products at the end of the life time.

For the Environmental Product Declarations (EPDs) instead, we use cradle-to-grave scope as required by the standards.

¹⁰ The water footprint indicator shall be used with care due to high uncertainties and limited experience as mentioned in the EN15804-A2 standard.

Formica Asia Offices

Formica (China) Trading Co., Ltd

China – Shanghai Room 407, Office Building Block B, National Convention and Exhibition Center, 181 Laigang Road, Xujing Town, Qingpu District, Shanghai 201702, China

(86-21) 6010-2688 (86-21) 6010-2659

China – Beijing Rm. 2212, Tower C, Oriental Media Center, No.4 Guang Hua Road,

Chao Yang District, Beijing 100026, China

(86-10) 6581-7717 (86-10) 6581-3708 Fax:

China - Guangzhou

Rm. 1209, Jie Tai Plaza, No. 218-222 Zhongshan 6 Road, Yuexiu District, Guangzhou 510180, China

(86-20) 8132-0258/0259 Tel· (86-20) 8132-0033/0039 Fax:

China - Dongguan

Rm.1412, Block 3, One Mall, No.200 Hongfu Road, Nancheng District,

Dongguan 523073, China Tel: (86-769) 2270-2216/2219 Fax: (86-769) 2278-1770 Fax:

China - Shenzhen

506, 5th Floor, Block A TCL Building, Gaoxinnan 1st Road, Nanshan District, Shenzhen 518053, China

(86-755) 8287-4868 Tel: (86-755) 8287-4880 Fax:

DUBAI Formica B.V.

Clover Bay Tower, Office 1112 Marasi Drive, Business Bay, Dubai, U.A.E.

(971) 04 329 8280

HONG KONG

Formica (Asia) Limited

Room 1305-9, 13/F., Olympia Plaza, 255 King's Road, North Point, Hong Kong Tel: (852) 2598-0117

(852) 2598-6577

INDIA

Formica Laminate (India) Private Limited

Block No.591/592, 6th K.M.Stone, Kalol-Vamaj Road, Village-Piyaj, Tal:Kalol Gandhinagar – 382721 Gujarat. India (91-27) 6467-40<u>0</u>0

INDONESIA

Sales Representative Office

Sovereign Plaza 1st Floor Unit B Jl. TB Simatupang Kav.36 Jakarta Selatan,Indonesia 12430 (62-21) 2960-1551

MALAYSIA

Formica (Malaysia) Sdn. Bhd.

B-10-3A, Level 10, Menara Bata, PJ Trade Centre, No. 8, Jalan PJU 8/8A, Bandar Damansara Perdana, 47820 Petaling Jaya, Selangor D.E, Malaysia

(60-3) 7710-0512 (60-3) 7727-0510 Tel· Fax:

PHILIPPINES

Sales Representative Office

Unit 1401, 14th Floor, MDI Corporate Center 10th Avenue Corner 39th Street, Bonifacio Global City, Taguig City, Philippines Tel: (632) 553-9996

(632) 856-0407

SINGAPORE

Formica (Singapore) Pte. Ltd.

38 Armenian Street Singapore 179942

(65) 6514-1313 (65) 6846-7030

TAIWAN

Formica Taiwan Corporation

Taiwan - Taipei

6F., No. 68-70, Section 3, Nanking East Road, Zhongshan District,

Taipei City 104, Taiwan Tel: (886-2) 2515-1017 Fax: (886-2) 2517-0542

Taiwan - Taichung

No. 122, Jingke Rd.,

Nantun Dist., Taichung City 408, Taiwan Tel: (886-4) 2359-5680

(886-4) 2359-5890 Fax:

Taiwan - Kaohsiung

Talwan - Raonsland 15F.-2, No. 110, Sanduo 4th Road, Lingya District, Kaohsiung City 802, Taiwan Tel: (886-7) 330-2365 Fax: (886-7) 330-2175

THAILAND

Formica (Thailand) Co. Ltd.

51/27 Moo 2 Poochaosamingprai Road, Bangyaprak, Phrapradaeng, Samutprakarn, 10130 Thailand (66-2) 701-9600 (66-2) 384-7537 Fax:

Thailand Sales Office

128 A-Square, Soi Sukhumvit 26, Khlongton, Khlongtoey, Bangkok 10110

(66-2) 285-4473 / (66-2) 285-4474 (66-2) 285-2899 Fax:

VIETNAM

Sales Representative Office

Level 4, 414 Nguyen Thi Minh Khai Street,
District 3, Ho Chi Minh City, Vietnam
Tel: (84-28) 3832 6128
Fax: (84-28) 3832 6129

DISCLAIMER

The information provided by Formica Asia ("Formica") in this 2023 Sustainability Position Paper is based on the best available data at publication and is subject to change. In some cases, the data is estimated. Formica cautions that our statements with respect to current and future potential implications on sustainability topics are subject to numerous risks, uncertainties, assumptions and other factors, some of which are beyond Formica control. Formica is unable to warrant the accuracy and completeness of this information. No rights can be derived from the information provided. The use of this information by the reader is subject to the above factors.

All intellectual property rights and other rights regarding the content of this document (including logos, text and photographs) are owned by Formica and/or its licensors.